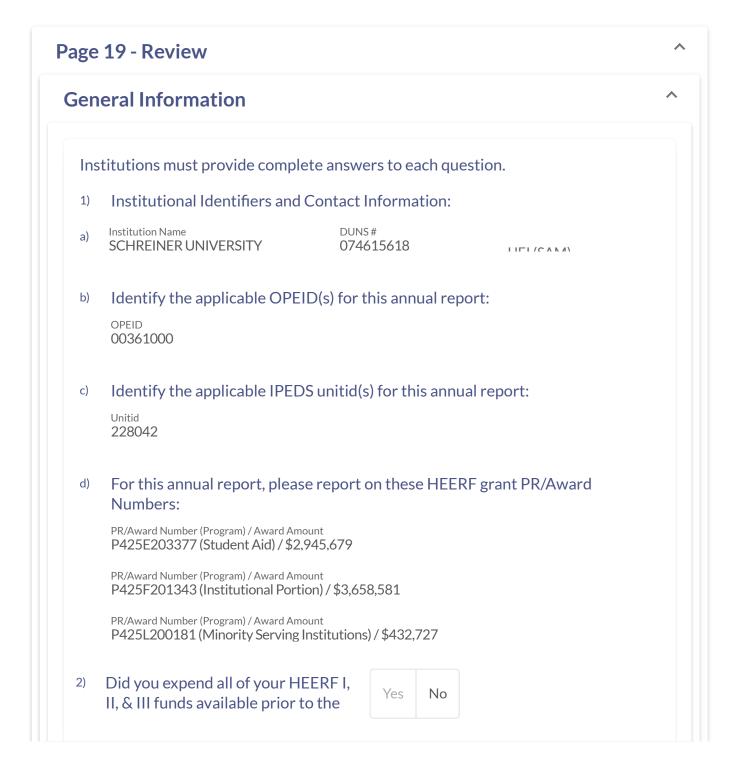


ESF / ESF Reporting / HEER - 074615618 - Year Two - Page 19 - Review

HEER Recipient Reporting Data Collection -Year Two

Last Modified: LRCostley@schreiner.edu - 3/20/2023, 10:29:40 AM



In Progress

Websites

3) Reporting on institution websites:

a) HEERF quarterly reporting webpage URL:

Quarterly Reporting URL https://schreiner.edu/admissions/financial-services/cares-act-information/

 b) Student Portion Reporting: Provide all active website URLs posted by your campus, or by the institution on behalf of your campus(es), as required by the public posting requirement from the May 13, 2021 notice in the Federal Register for the student portion including any active URLs that provide archived information. Student Portion URL

https://schreiner.edu/admissions/financial-services/cares-act-information/

See https://www.federalregister.gov/d/2021-10196.

Institutional Portion, (a)(1), (a)(2), and (a)(3) reporting: Provide all active website URLs posted by your campus, or by the institution on behalf of your campus(es), as required by the Quarterly Public Reporting Form for (HEERF I, II, III) (a)(1), (a)(2), and (a)(3) Institutional Portion including any active URLs that provide archived information.

Institutional Portion URL https://schreiner.edu/admissions/financial-services/cares-act-information/

See https://www2.ed.gov/about/offices/list/ope/heerfreporting.html.

How Aid Helped

~

- 4) How has HEERF helped your institution and your students?
 - a) HEERF enabled my institution to continue offering planned programs (i.e., programs of study listed in our course catalog) that were at risk of discontinuation due to pandemic-related factors

Strongly disagree Disagree Neutral Agree Strongly agree N/A Unable to Determine

~

b) HEERF enabled my institution to keep student net prices similar to prepandemic levels

scholarships)	osts and subtra	icting grant ar	nd/or schola	rship aid (e.g., Pell gro	ants, scho	ol-based grants, merit
c) HEERF en: them with				students enrol net access	led by	providing
Strongly disagree	Disagree	Neutral	Agree	Strongly agree	N/A	Unable to Determine
	g out due t	o pandem		students enrol ed factors by p		
Strongly disagree	Disagree	Neutral	Agree	Strongly agree	N/A	Unable to Determine
contractor		lary levels		faculty, staff, e ere at risk of un		
Strongly disagree	Disagree	Neutral	Agree	Strongly agree	N/A	Unable to Determine
				nase COVID te lents and facul		alth screening,
	Disagree	Neutral	Agree	Strongly agree	N/A	Unable to Determine
Strongly disagree	Disagree					

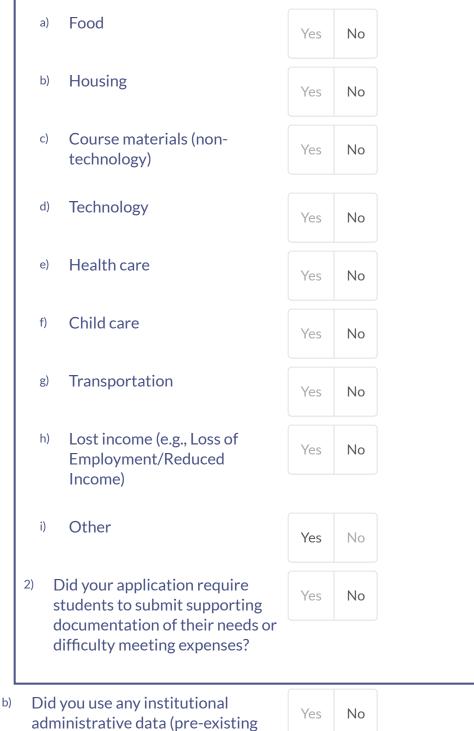
 How did your institution determine which students received emergency financial aid grants to students and how much each student would receive?
 Please indicate if any of the following strategies were used at least once during the reporting period

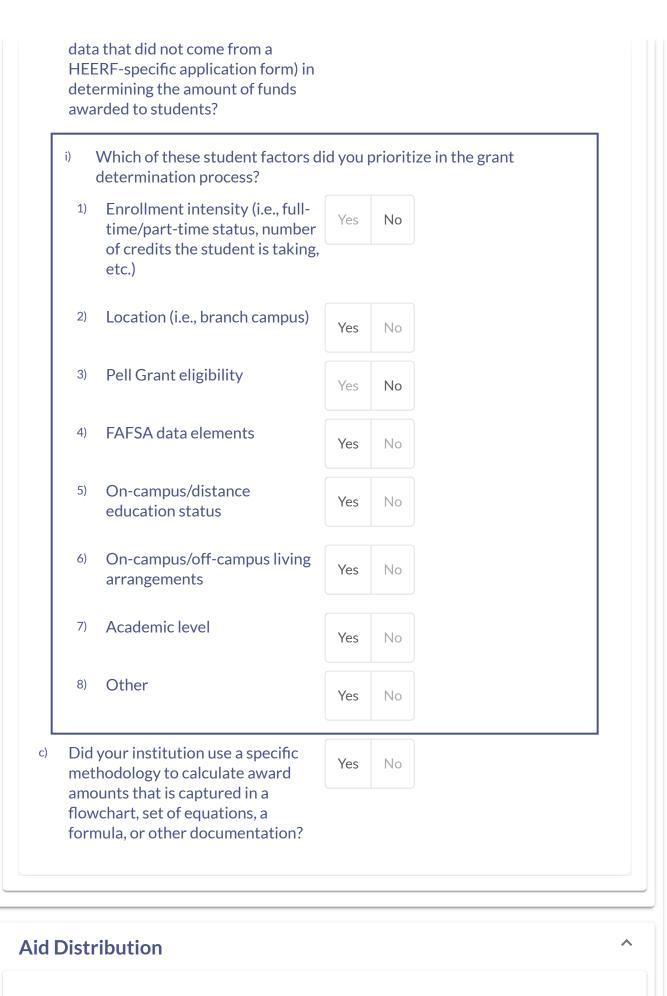
- a) Did you ask students to apply for funds?
 - Did you use that application to determine the amount of a student's emergency financial aid grant?

Yes

No

1) What needs did you prioritize to determine the amount of the student's award?





a)	Checks			
d)	CHECKS	Yes	No	
b)	Electronic funds transfer /Direct deposit	Yes	No	
c)	Debit cards	Yes	No	
d)	Payment apps	Yes	No	
e)	Other	Yes	No	
	Specify Student Account Authorization			1.
	Student Account Authorization	Yes	No	
her	Student Account Authorization rgency Grants - Guidance Did your institution provide any instructions, directions, or guidance to students (e.g., FAQs) about the emergency financial aid	instruct		
her	Student Account Authorization rgency Grants - Guidance Did your institution provide any instructions, directions, or guidance to students (e.g., FAQs) about the emergency financial aid grants upon disbursement? Upload PDF/MS Word document	instruct ebsites	ions, di	rections, or guidance.

emergency funding - round 3.pdf

10:42:55 AM

KB

Emergency Grants - Counts, Student, and Institution Funds

8) What percentage of students received emergency grants and how much did students receive in emergency grants by fund type and student type? Note: Institutions must provide complete answers to each question.

a) Complete the following table:

When IPEDS definitions apply (categories labeled with "(IPEDS categories)" in the form), use the same category for each student that is used to report to IPEDS. For the second and third annual HEERF reports (reporting on calendar years 2021 and 2022 in early 2022 and early 2023 respectively), if a student is not reported to IPEDS, for example because they are not enrolled for credit in courses that could lead to an award, then report that student under "Students not categorized in IPEDS." In the fourth, and fifth annual HEERF reports "Students not categorized in IPEDS" will no longer be an option in the form and institutions will need to track all of their students (regardless of if they would be included in IPEDS enrollment counts) and categorize them using the IPEDS classification methodology

Emergency Financial Aid Grants Awarded to Students: Report only disbursements related to Emergency Financial Aid Grants including using those grants to satisfy outstanding accounts. Any disbursements unrelated to Emergency Financial Aid Grants should not be included in the reported expenditures

	Undergraduate ₆ full-time ₇ Pell grant recipients ₈	Undergraduate ₆ full-time ₇ Non- Pell grant recipients ₉	Undergraduate ₆ part-time Pell grant recipients	Undergraduate ₆ part-time Non- Pell grant recipients	G f r€
Number of Students How many students were enrolled? (unduplicated count for the reporting period)	Number 460	Number 1,072	Number 30	Number 187	Nu 93
Number of HEERF Student Recipients – Emergency Grants to Students (unduplicated) How many students	Number 402	Number 608	Number 27	Number 77	Nu 60

	Undergraduate ₆ full-time ₇ Pell grant recipients ₈	Undergraduate ₆ full-time ₇ Non- Pell grant recipients ₉	Undergraduate ₆ part-time Pell grant recipients	Undergraduate ₆ part-time Non- Pell grant recipients	G f re
received HEERF emergency financial aid grants? (unduplicated across all HEERF sections)					
HEERF (a)(1) Student Aid Portion Amount Disbursed What was the amount disbursed directly to students as Emergency Financial Aid Grants?	Amount \$ 812,638.50	Amount \$ 783,330.00	Amount \$ 36,685.00	Amount \$ 37,995.00	Am \$ 1
HEERF (a)(1) Student Aid Portion Amount Disbursed What was the amount of Emergency Financial Aid Grants applied to satisfy student's outstanding account balance upon receiving affirmative written	Amount \$ 325,411.50	Amount \$ 328,768.00	Amount \$ 0.00	Amount \$ 1,000.00	Am \$ (

	Undergraduate ₆ full-time ₇ Pell grant recipients ₈	Undergraduate ₆ full-time ₇ Non- Pell grant recipients ₉	Undergraduate ₆ part-time Pell grant recipients	Undergraduate ₆ part-time Non- Pell grant recipients	G f re
consent from students to do so? If funds were not used for this purpose, report \$0. Include only amounts that benefited students who directly received Emergency Financial Aid Grants.					
HEERF (a)(1) Institutional Portion Amount Disbursed What was the amount disbursed directly to students as Emergency Financial Aid Grants?	Amount \$ 0.00	Amount \$ 0.00	Amount \$ 0.00	Amount \$ 0.00	Am \$ (
HEERF (a)(1) Institutional Portion Amount Disbursed What was the amount of Emergency Financial Aid Grants applied to satisfy	Amount \$ 0.00	Amount \$ 0.00	Amount \$ 0.00	Amount \$ 0.00	Am \$ (

	Undergraduate ₆ full-time ₇ Pell grant recipients ₈	Undergraduate ₆ full-time ₇ Non- Pell grant recipients ₉	Undergraduate ₆ part-time Pell grant recipients	Undergraduate ₆ part-time Non- Pell grant recipients
student's				
outstanding				
account				
balances?				
If funds were not				
used for this				
purpose, report \$0.				
Include only				
amounts that				
benefited students				
who directly				
received				
Emergency				
Financial Aid				
Grants.				

⁶For students in both undergraduate and graduate categories, classify as a graduate student.

⁷For students who had multiple enrollment intensities, classify as full-time.

⁸Designate the student as a Pell grant recipient if the student was a Pell grant recipient at any time within the applicable reporting period.

⁹Includes non-FAFSA filers.

Emergency Grants - (a)(2), (a)(3), and (a)(4) Funds

~

8) What percentage of students received emergency grants and how much did students receive in emergency grants by fund type and student type? *Note: Institutions must provide complete answers to each question.*

a) Complete the following table:

When IPEDS definitions apply (categories labeled with "(IPEDS categories)" in the form), use the same category for each student that is used to report to IPEDS. For the second and third annual HEERF reports (reporting on calendar years 2021 and 2022 in early 2022 and early 2023 respectively), if a student is not reported to IPEDS, for example because they are not enrolled for credit in courses that could lead to an award, then report that student under "Students not categorized in IPEDS." In the fourth, and fifth annual HEERF reports "Students not categorized in IPEDS" will no longer be an option in the form and institutions will need to track all of their students (regardless of if they would be included in IPEDS enrollment counts) and categorize them using the IPEDS classification methodology

Emergency Financial Aid Grants Awarded to Students: Report only disbursements related to Emergency Financial Aid Grants including using those grants to satisfy outstanding accounts. Any disbursements unrelated to Emergency Financial Aid Grants should not be included in the reported expenditures

	Undergraduate ₆ full-time ₇ Pell grant recipients ₈	Undergraduate ₆ full-time ₇ Non- Pell grant recipients ₉	Undergraduate ₆ part-time Pell grant recipients	Undergraduate ₆ part-time Non- Pell grant recipients	Grad full-t recipi
HEERF (a)(2) Amount Disbursed (HBCUs, TCCUs, MSIs, and SIP) What was the amount disbursed directly to students as Emergency Financial Aid Grants? If funds were not used for this purpose, report \$0.	Amount \$ 0.00	Amount \$ 0.00	Amount \$ 0.00	Amount \$ 0.00	Amount \$ 0.00
HEERF (a)(2) Amount Disbursed (HBCUs, TCCUs, MSIs, and SIP) What was the amount of Emergency Financial Aid Grants applied to satisfy student's outstanding	Amount \$ 0.00	Amount \$ 0.00	Amount \$ 0.00	Amount \$ 0.00	Amount \$0.00

	Undergraduate ₆ full-time ₇ Pell grant recipients ₈	Undergraduate ₆ full-time ₇ Non- Pell grant recipients ₉	Undergraduate ₆ part-time Pell grant recipients	Undergraduate ₆ part-time Non- Pell grant recipients	Gradı full-t recipi
account					
balances?					
If funds were not					
used for this					
purpose, report					
\$0. Include only					
amounts that					
benefited					
students who					
directly received					
Emergency					
Financial Aid					
Grants.					

⁶For students in both undergraduate and graduate categories, classify as a graduate student.

⁷Students that are not considered undergraduate or graduate students, for example, non-credit students.

⁸For students who had multiple enrollment intensities, classify as full-time.

⁹Designate the student as a Pell grant recipient if the student was a Pell grant recipient at any time within the applicable reporting period.

Emergency Grants - Min/Max, Calculated Totals, and Averages

Emergency Grants - Title IV

8) What percentage of students received emergency grants and how much did students receive in emergency grants by fund type and student type? *Note: Institutions must provide complete answers to each question.* ゝ

b) Among the students enrolled in your institution, how many were NOT Title IV eligible throughout their enrollment during the reporting period? Enrolled Students Not Eligible 95

Based on the Department's Final Regulations issued on May 14, 2021 (86 FR 26608, available at https://www.federalregister.gov/d/2021-10190), students are not required to be eligible for Title IV student financial aid in order to receive HEERF emergency financial aid grants. Title IV eligibility for this question is based on the number of students for whom the institution has received an Institutional Student Information

Record (ISIR) plus the number of students who completed any alternative form developed by the institution. In reporting these data, students should be classified as Title IV eligible if they were determined to be Title IV eligible at any point during the reporting period.

- i) The percentage of students enrolled in your institution who were NOT Title IV eligible throughout their enrollment during the reporting period is Percentage of Enrolled Students Not Eligible 5.04%
- c) Among students who received emergency financial aid grants, how many were NOT Title IV eligible throughout their enrollment during the reporting period? Students Not Eligible Who Received Grants O

i) The percentage of students who received emergency financial aid grants who were not Title IV eligible throughout their enrollment during the reporting period is Percentage of Students Not Eligible Who Received Grants 0.00%

Emergency Grants - Race/Ethnicity

8) What percentage of students received emergency grants and how much did students receive in emergency grants by fund type and student type? *Note: Institutions must provide complete answers to each question.* \wedge

d) What number of students were enrolled, what number received emergency grants, and how much grant aid did the students receive by IPEDS race/ethnicity categories?

Race/Ethnicity (IPEDS categories)	Enrolled student count (unduplicated)	Number of students who received at least one Emergency Financial Aid Grant (unduplicated)	What was the total amount of Emergency Financial Aid Grants disbursed to students through all HEERF funds?	Average HEERF Amount Awarded
--------------------------------------	---	--	--	---------------------------------------

American Indian	Count	Number	Amount	Amount
or Alaska Native	8	6	\$ 2,725.0C	\$454.17
Asian	Count	Number	Amount	Amount
	23	12	\$ 27,990.C	\$2,332.5(
Black or African	Count	Number	Amount	Amount
American	87	56	\$ 146,565	\$2,617.23
Hispanic/Latino	Count	Number	Amount	Amount
	693	431	\$993,887	\$2,306.00
Native Hawaiian or Other Pacific Islander	Count 4	Number 3	Amount \$ 7,445.0C	Amount \$2,481.67
White	Count	Number	Amount	Amount
	1,000	664	\$ 1,055,74	\$1,589.98
Two or more	Count	Number	Amount	Amount
races	55	39	\$ 120,720	\$3,095.38
Race/ethnicity	Count	Number	Amount	Amount
unknown	O	O	\$ 0.00	
Nonresident alien	Count 14	Number O	Amount \$0.00	Amount
Students not categorized in IPEDS	Count O	Number O	Amount \$ 0.00	Amount

Emergency Grants – Gender and Age

~

- 8) What percentage of students received emergency grants and how much did students receive in emergency grants by fund type and student type? Note: Institutions must provide complete answers to each question.
 - e) What number of students were enrolled, what number received emergency grants, and how much grant aid did the students receive by IPEDS gender categories?

Gender/Age (IPEDS categories)	Enrolled student count (unduplicated)	Number of students who received at least one Emergency Financial Aid Grant (unduplicated)	What was the total amount of grants disbursed to students through all HEERF funds?	Average HEERF Amount Awarded
Men	Count	Number	Amount	Amount
	802	533	\$ 1,046,24	\$1,962.94
Women	Count	Number	Amount	Amount
	1,082	678	\$ 1,308,83	\$1,930.43
Students not categorized in IPEDS	Count O	Number 0	Amount \$ 0.00	A

f) What number of students were enrolled, what number received emergency grants and how much grant aid did the students receive by IPEDS age categories?

Institutions should follow IPEDS Fall enrollment guidelines (https://nces.ed.gov/ipeds/use-the-data/surveycomponents/8/fall-enrollment) for when to capture a student's age. For example, institutions operating on a traditional academic year calendar (semester, trimester, quarter, or 4-1-4) report Fall enrollment as of the institution's official fall reporting date or October 15. Institutions operating on a calendar that differs by program or that enrolls students on a continuous basis (referred to as program reporters) report Fall enrollment as students enrolled any time during the period August 1 and October 31.

Ages 25 and older	Count	Number	Amount	Amount
	292	216	\$ 184,490	\$854.12
Ages 24 and younger	Count	Number	Amount	Amount
	1,592	995	\$ 2,170,58	\$2,181.50

in administrative records (e.g., IPEDS, FAFSA, etc.)	Count O	Number O	Amount \$ 0.00	Amount
nstitutional Expend	itures			
 9) Institutional expense a) Has your institution HEERF program fur purpose or budget future calendar yes operation and main plant, academic print residential program institutional aid)? 	on designated Inds for a speci- objective in ars (for exampl ntenance of ograms,			
1) If no, are HEERF p being reserved for	r use as needed			
institution's app	unds were used for	e being reserved, or lost revenue fron year operating bud	n the COVID-19	
 b) Provide the total a period on each of the period o	the following ca onal Emergency	ategories: / Financial Aid Gr (a)(2) dollars, if appli	-	ts.
Explanatory Notes	sed for this purpo	se		

Amount in (a)(1) institutional d \$0.00	Amount in (a)(2) dollars, if appli \$0.00	Amount in (a)(3) dollars, if appli \$0.00
Explanatory Notes Funds were not used fo	or this purpose.	11-
Indirect cost recovery the grants.	ı/facilities and administra	tive costs charged on
Amount in (a)(1) institutional d \$ 0.00	Amount in (a)(2) dollars, if appli \$ 0.00	Amount in (a)(3) dollars, if appli \$ 0.00
Explanatory Notes Funds were not used fo	or this purpose.	
		11-
technology fees. Amount in (a)(1) institutional d \$ 0.00 Explanatory Notes	\$0.00	Amount in (a)(3) dollars, if appli \$ 0.00
Funds were not used for		
Funds were not used fo		11-
Providing or subsidizi	ng the costs of high-spee n to an online environmer	
Providing or subsidizi	ng the costs of high-speed n to an online environmer	

	dents who need to leave or campus interruptions	
Amount in (a)(1) institutional d \$ 0.00	Amount in (a)(2) dollars, if appli \$ 0.00	Amount in (a)(3) dollars, if appli \$ 0.00
Explanatory Notes Funds were not used for	this purpose.	
Subsidizing food convis	e to reduce density in ea	ting facilities to
-	meals, or to add hours to	
Amount in (a)(1) institutional d \$ 0.00	Amount in (a)(2) dollars, if appli \$ 0.00	Amount in (a)(3) dollars, if appli \$ 0.00
Explanatory Notes Funds were not used for	this purpose.	
campus hours of operat Amount in (a)(1) institutional d \$0.00	Amount in (a)(2) dollars, if appli \$ 0.00	Amount in (a)(3) dollars, if appli \$ 0.00
Funds were not used for	this purpose.	
facilities, purchases of personal p	e rations. ed to the disinfecting and cleaning of rotective equipment (PPE), purcha acy of cleaning, the reconfiguration	ses of cleaning supplies, adding
Amount in (a)(1) institutional d 0.00	Amount in (a)(2) dollars, if appli \$ 0.00	Amount in (a)(3) dollars, if appli \$ 0.00
Explanatory Notes Funds were not used for	this purpose.	
		,. ,
	renting additional instru atory equipment or comp	

Amount in (a)(1) institutional d	Amount in (a)(2) dollars, if appli	Amount in (a)(3) dollars, if appli
\$0.00	\$ 0.00	\$ 0.00
Explanatory Notes Funds were not used for	this purpose.	
-	staff training in online ir f who are providing train ties.	
Amount in (a)(1) institutional d \$ 0.00	Amount in (a)(2) dollars, if appli \$ 0.00	Amount in (a)(3) dollars, if appli \$ 0.00
Explanatory Notes Funds were not used for	this purpose.	
enable distance learnin	renting additional equip Ig, or upgrading campus	wi-fi access or
enable distance learnin extending open networ	ng, or upgrading campus The to parking lots or pub	wi-fi access or blic spaces, etc.
enable distance learnin	g, or upgrading campus	wi-fi access or
enable distance learnin extending open networ Amount in (a)(1) institutional d	ng, or upgrading campus rks to parking lots or puk Amount in (a)(2) dollars, if appli \$ 0.00	wi-fi access or blic spaces, etc. Amount in (a)(3) dollars, if appli
enable distance learnin extending open networ Amount in (a)(1) institutional d \$ 0.00 Explanatory Notes	ng, or upgrading campus rks to parking lots or puk Amount in (a)(2) dollars, if appli \$ 0.00	wi-fi access or blic spaces, etc. Amount in (a)(3) dollars, if appli
enable distance learnin extending open networ Amount in (a)(1) institutional d \$ 0.00 Explanatory Notes Funds were not used for	e-based practices to mor nce with public health gu	wi-fi access or blic spaces, etc. Amount in (a)(3) dollars, if appli \$ 0.00
enable distance learnin extending open networ Amount in (a)(1) institutional d \$ 0.00 Explanatory Notes Funds were not used for Implementing evidence coronavirus in accorda	e-based practices to mor nce with public health gu	wi-fi access or blic spaces, etc. Amount in (a)(3) dollars, if appli \$ 0.00
enable distance learnin extending open networ Amount in (a)(1) institutional d \$ 0.00 Explanatory Notes Funds were not used for Implementing evidence coronavirus in accorda Including funding to cover the co	e-based practices to mor nce with public health gus st of vaccine distribution.	wi-fi access or blic spaces, etc. Amount in (a)(3) dollars, if appli \$ 0.00
enable distance learnin extending open networ Amount in (a)(1) institutional d \$ 0.00 Explanatory Notes Funds were not used for Implementing evidence coronavirus in accorda Including funding to cover the co Amount in (a)(1) institutional d \$ 0.00 Explanatory Notes	e-based practices to mor nce with public health gus st of vaccine distribution.	wi-fi access or blic spaces, etc. Amount in (a)(3) dollars, if appli \$ 0.00

circumstances, describ	ed in section 479A of the	e Higher Education Act
Amount in (a)(1) institutional d \$ 0.00	Amount in (a)(2) dollars, if appli \$ 0.00	Amount in (a)(3) dollars, if appli \$ 0.00
Explanatory Notes Funds were not used for	this purpose.	1,-
	RF Lost Revenue FAQs (March 19,	
regaraing what may be approprie	ately included in an estimate of lost	revenue.
Amount in (a)(1) institutional d \$ 3,039,747.64	Amount in (a)(2) dollars, if appli \$ 345,098.00	Amount in (a)(3) dollars, if appli \$ 0.00
reduced residence hall in	t revenue from cancelled ev ncome and reimbursements ents to students, reduced er	to students, meal plan
Other Uses of (a)(1) Ins	titutional Portion funds.	
Amount in (a)(1) institutional d \$ 28,233.36		
	d funds to conduct outreach ers, flyers, emails, and time	
Other uses of (a)(2) or (a)(3) funds, if applicable	
	Amount in (a)(2) dollars, if appli \$ 650.00	Amount in (a)(3) dollars, if appli \$ 0.00
	ed this funding requirement apus on September 3, 2021 i	
	al health training in Septem	ber of 2021 as well.
Fitness Center and ment	al health training in Septem	
Fitness Center and ment		
Fitness Center and ment Annual Institutional Ex	al health training in Septem	
Fitness Center and ment	penditures for each Pros Amount in (a)(2) dollars, if appli \$345,748.00	gram Amount in (a)(3) dollars, if appli

Lost Revenue

c) Estimate how much of the lost revenue reported above came from revenue lost from each of the following sources:

These categories are the categories described in Question 3 of the HEERF Lost Revenue FAQs (March 19, 2021, available at https://www2.ed.gov/about/offices/list/ope/heerflostrevenuefaqs.pdf).

Academic Resources Estimated Amount \$ 0.00

student accounts receivable or other student account debts (including tuition, fees, and institutional charges)

Estimated Amount

\$0.00

Unpaid

board Estimated Amount \$ 816,876.42

Room and

declines, including reduced tuition, fees, and institutional charges

Estimated Amount \$ 2,167,969.22

Enrollment

research Estimated Amount

Supported

Estimated Amount \$ 0.00

Summer terms and camps

Auxiliary services sources

Cancelled ancillary events

Disruption of food service

Estimated Amount \$400,000.00

Estimated Amount \$ 0.00

Estimated Amount \$ 0.00

Estimated Amount \$ 0.00

Dormitory services

Estimated Amount \$ 0.00

Childcare services

Estimated Amount \$ 0.00

Use of facilities or venues, including external events such as weddings, receptions, or conferences (other than facilities associated with sectarian Bookstore revenue

Estimated Amount \$ 0.00

^

		instruction or religious worship) Estimated Amount \$0.00	
Parking revenue Estimated Amount \$ 0.00	Lease revenue Estimated Amount \$ 0.00	Royalties Estimated Amount \$0.00	Other operating revenue Estimated Amount \$ 0.00
Total (a)(1) lost revenue funds	Total (a)(2) lost revenue funds	Total (a)(3) lost revenue funds	TOTAL LOST REVENUE HEERF
\$ 3,039,747.64	\$ 345,098.00	\$ 0.00	\$3,384,845.64
			Estimated amounts need to sum to amounts reported in 9a
) Briefly describe Brief description None	e the "other operatin	g revenue" reported	
Brief description	e the "other operatin	g revenue" reported	above:
Brief description None		g revenue" reported	above:
^{Brief description} None rollment - Aca ⁰⁾ Provide the und a degree/certific enrollment stat	demic duplicated count of s icate seeking student cus at the end report	tudents who were er	above: molled at least once as gperiod and their statuses (completed,
 Brief description None Provide the une a degree/certifien enrollment stat withdrawn, and enrolled. Calendar year 	demic duplicated count of s icate seeking student cus at the end report	tudents who were er t within the reporting ing period. The three to add up to the total	above: molled at least once as gperiod and their statuses (completed,

	degi	Number of ree/certificate king students	Number of degree/certificate seeking students who completed a program at your institution during the reporting period	Number degree/certi seeking stud who did r complete d the report period but still enrolle your institu (i.e., las enrollme record at th of the repo period is n withdraw re
Academic level UNDERGRAI STUDENTS For students in both und and graduate categories a graduate student	Nun 1,7 lergraduate	nber 49	Number 411	Number 958
Academic level GRADUATE STUDENTS For students in both und and graduate categories a graduate student	13: lergraduate	nber 5	Number 84	Number 45
Pell grant status (undergraduates of PELL GRANT RECIPIENTS Designate the student a grant recipient if the stu Pell grant recipient at an within the applicable re period	Nun s a Pell 490 dent was a ny time	nber J	Number 87	Number 324
Pell grant status (undergraduates of NON-PELL G RECIPIENTS Designate the student of	nly) 1,2 RANT	nber 59	Number 324	Number 832

grant recipient if the student was a Pell grant recipient at any time within the applicable reporting period			
Enrollment intensity PART-TIME For students who had multiple enrollment intensities, classify as full-time	Number 259	Number 106	Number 140
Enrollment intensity FULL-TIME For students who had multiple enrollment intensities, classify as full-time	Number 1,625	Number 389	Number 1,062

Calendar year 2020: Enrollment status for all degree/certificate seeking students

b) Complete the following table

This table provides a historical comparison point for the current reporting period and since it is historical information it does not have to be updated on an annual basis. Institutions should submit responses in the early 2022 data collection process. However, if institutions need more time, they can submit responses in the early 2023 data collection process

Number of degree/certificate seeking students enrolled during the calendar year Number of degree/certificate seeking students who completed a program at your institution during the calendar year Number degree/certi seeking stue who did r complet calendar yea were still en at your institution last enrollr record at th of the cale year is nc withdraw re

 \wedge

Academic level UNDERGRADUATE STUDENTS For students in both undergraduate and graduate categories, classify as a graduate student	Number 1,588	Number 240	Number 1,186
Academic level GRADUATE STUDENTS For students in both undergraduate and graduate categories, classify as a graduate student	Number 132	Number 72	Number 55
Pell grant status (undergraduates only) PELL GRANT RECIPIENTS Designate the student as a Pell grant recipient if the student was a Pell grant recipient at any time within the applicable reporting period	Number 516	Number 82	Number 362
Pell grant status (undergraduates only) NON-PELL GRANT RECIPIENTS Designate the student as a Pell grant recipient if the student was a Pell grant recipient at any time within the applicable reporting period	Number 1,072	Number 158	Number 823
Enrollment intensity PART-TIME For students who had multiple enrollment intensities, classify as full-time	Number 321	Number 80	Number 225
Enrollment intensity FULL-TIME For students who had multiple enrollment intensities, classify as full-time	Number 1,399	Number 232	Number 1,015

Calendar year 2019: Enrollment status for all degree/certificate seeking students

c) Complete the following table

This table provides a historical comparison point for the current reporting period and since it is historical information it does not have to be updated on an annual basis. Institutions should submit responses in the early 2022 data collection process. However, if institutions need more time, they can submit responses in the early 2023 data collection process

	Number of degree/certificate seeking students enrolled during the calendar year	Number of degree/certificate seeking students who completed a program at your institution during the calendar year	Number degree/certi seeking stud who did r complet calendar yes were still en at your institution last enrollr record at th of the cale year is no withdraw re
Academic level UNDERGRADUATE STUDENTS For students in both undergraduate and graduate categories, classify as a graduate student	Number 1,660	Number 271	Number 1,184
Academic level GRADUATE STUDENTS For students in both undergraduate and graduate categories, classify as a graduate student	Number 144	Number 78	Number 55
Pell grant status (undergraduates only) PELL GRANT RECIPIENTS Designate the student as a Pell	Number 591	Number 94	Number 406

~

grant recipient if the student was a Pell grant recipient at any time within the applicable reporting period			
Pell grant status (undergraduates only) NON-PELL GRANT RECIPIENTS Designate the student as a Pell grant recipient if the student was a Pell grant recipient at any time within the applicable reporting period	Number 1,069	Number 177	Number 778
Enrollment intensity PART-TIME For students who had multiple enrollment intensities, classify as full-time	Number 301	Number 89	Number 193
Enrollment intensity FULL-TIME For students who had multiple enrollment intensities, classify as full-time	Number 1,503	Number 260	Number 1,046

Enrollment - Race

~

 \wedge

10) Provide the unduplicated count of students who were enrolled at least once as a degree/certificate seeking student within the reporting period and their enrollment status at the end reporting period. The three statuses (completed, withdrawn, and still enrolled) need to add up to the total number of students enrolled.

Calendar year 2021: Enrollment status for all degree/certificate seeking students

a) Complete the following table for the applicable reporting period

	Number of degree/certificate seeking students	Number of degree/certificate seeking students who completed a program at your institution during the reporting period	Number of degree/certif seeking stud who did n complete du the report period but v still enrolle your institu (i.e., last enrollmen record at the of the repor period is no withdraw rea
Race/ethnicity (IPEDS categories) AMERICAN INDIAN OR ALASKA NATIVE	Number 8	Number 1	Number 7
Race/ethnicity (IPEDS categories) ASIAN	Number 23	Number 6	Number 16
Race/ethnicity (IPEDS categories) BLACK OR AFRICAN AMERICAN	Number 87	Number 15	Number 57
Race/ethnicity (IPEDS categories) HISPANIC/LATINO	Number 693	Number 190	Number 446
Race/ethnicity (IPEDS categories) NATIVE HAWAIIAN OR OTHER PACIFIC ISLANDER	Number 4	Number 1	Number 2
Race/ethnicity (IPEDS categories)	Number 1,000	Number 270	Number 624

WHITE			
Race/ethnicity (IPEDS categories) TWO OR MORE RACES	Number 55	Number 10	Numbe 38
Race/ethnicity (IPEDS categories) RACE/ETHNICITY UNKNOWN	Number O	Number O	Numbe O
Race/ethnicity (IPEDS categories) NONRESIDENT ALIEN	Number 14	Number 2	Numbe 12

Calendar year 2020: Enrollment status for all degree/certificate seeking students

b) Complete the following table

This table provides a historical comparison point for the current reporting period and since it is historical information it does not have to be updated on an annual basis. Institutions should submit responses in the early 2022 data collection process. However, if institutions need more time, they can submit responses in the early 2023 data collection process

Number of degree/certificate seeking students enrolled during the calendar year Number of degree/certificate seeking students who completed a program at your institution during the calendar year Number of degree/certif seeking stud who did n completo calendar yea were still enr at your institution (last enrollm record at the of the calen year is not withdraw rec

 \wedge

Race/ethnicity (IPEDS categories) AMERICAN INDIAN OR ALASKA NATIVE	Number 12	Number O	Number 9
Race/ethnicity (IPEDS categories) ASIAN	Number 22	Number 5	Number 14
Race/ethnicity (IPEDS categories) BLACK OR AFRICAN AMERICAN	Number 75	Number 13	Number 48
Race/ethnicity (IPEDS categories) HISPANIC/LATINO	Number 583	Number 120	Number 399
Race/ethnicity (IPEDS categories) NATIVE HAWAIIAN OR OTHER PACIFIC ISLANDER	Number 2	Number O	Number 2
Race/ethnicity (IPEDS categories) WHITE	Number 959	Number 167	Number 716
Race/ethnicity (IPEDS categories) TWO OR MORE RACES	Number 47	Number 6	Number 35
Race/ethnicity (IPEDS categories) RACE/ETHNICITY UNKNOWN	Number 6	Number O	Number 6
Race/ethnicity (IPEDS categories) NONRESIDENT ALIEN	Number 14	Number 1	Number 11

Calendar year 2019: Enrollment status for all degree/certificate seeking students

c) Complete the following table

This table provides a historical comparison point for the current reporting period and since it is historical information it does not have to be updated on an annual basis. Institutions should submit responses in the early 2022 data collection process. However, if institutions need more time, they can submit responses in the early 2023 data collection process

	Number of degree/certificate seeking students enrolled during the calendar year	Number of degree/certificate seeking students who completed a program at your institution during the calendar year	Number of degree/certif seeking stud who did n completo calendar yea were still enr at your institution last enrollm record at the of the caler year is no withdraw rea
Race/ethnicity (IPEDS categories) AMERICAN INDIAN OR ALASKA NATIVE	Number 7	Number 1	Number 5
Race/ethnicity (IPEDS categories) ASIAN	Number 26	Number 6	Number 17
Race/ethnicity (IPEDS categories) BLACK OR AFRICAN AMERICAN	Number 80	Number 15	Number 51
Race/ethnicity (IPEDS categories) HISPANIC/LATINO	Number 697	Number 111	Number 504

 $\overline{}$

Race/ethnicity (IPEDS categories) NATIVE HAWAIIAN OR OTHER PACIFIC ISLANDER	Number 1	Number O	Number 0
Race/ethnicity (IPEDS categories) WHITE	Number 928	Number 207	Number 617
Race/ethnicity (IPEDS categories) TWO OR MORE RACES	Number 47	Number 6	Number 31
Race/ethnicity (IPEDS categories) RACE/ETHNICITY UNKNOWN	Number 5	Number O	Number 5
Race/ethnicity (IPEDS categories) NONRESIDENT ALIEN	Number 13	Number 3	Number 9

Enrollment - Gender/Age

~

~

10) Provide the unduplicated count of students who were enrolled at least once as a degree/certificate seeking student within the reporting period and their enrollment status at the end reporting period. The three statuses (completed, withdrawn, and still enrolled) need to add up to the total number of students enrolled.

Calendar year 2021: Enrollment status for all degree/certificate seeking students

a) Complete the following table for the applicable reporting period

	Number of degree/certificate seeking students	Number of degree/certificate seeking students who completed a program at your institution during the reporting period	degree/certif seeking stud who did n complete du the report period but w still enrolled your institut (i.e., last enrollmen record at the of the repor period is no withdraw red
Gender (IPEDS categories) WOMEN	Number 1,082	Number 321	Number 662
Gender (IPEDS categories) MEN	Number 802	Number 174	Number 540
Age (IPEDS categories) AGES 25 AND OLDER	Number 292	Number 140	Number 121
Age (IPEDS categories) AGES 24 AND YOUNGER	Number 1,592	Number 355	Number 1,081
Age (IPEDS categories) AGE NOT AVAILABLE IN ADMINISTRATIVE RECORDS (E.G., IPEDS, FAFSA, ETC.)	Number O	Number O	Number O

Calendar year 2020: Enrollment status for all degree/certificate seeking students

b) Complete the following table

This table provides a historical comparison point for the current reporting period and since it is historical information it does not have to be updated on an annual basis. Institutions should submit responses in the early 2022 data collection process. However, if institutions need more time, they can submit responses in the early 2023 data collection process

	Number of degree/certificate seeking students enrolled during the calendar year	Number of degree/certificate seeking students who completed a program at your institution during the calendar year	Number o degree/certifi seeking stude who did nc complete calendar year were still enro at your institution (i last enrollme record at the of the calene year is not withdraw rec
Gender (IPEDS categories)	Number 960	Number 209	Number 668
Gender (IPEDS categories)	Number 760	Number 103	Number 572
Age (IPEDS categories) AGES 25 AND OLDER	Number 313	Number 119	Number 172
Age (IPEDS categories) AGES 24 AND YOUNGER	Number 1,407	Number 193	Number 1,068

Age (IPEDS categories)
AGE NOT
AVAILABLE IN
ADMINISTRATIVE
RECORDS (E.G.,
IPEDS, FAFSA,
ETC.)

Number 0

 \wedge

Calendar year 2019: Enrollment status for all degree/certificate seeking students

c) Complete the following table

This table provides a historical comparison point for the current reporting period and since it is historical information it does not have to be updated on an annual basis. Institutions should submit responses in the early 2022 data collection process. However, if institutions need more time, they can submit responses in the early 2023 data collection process

	Number of degree/certificate seeking students enrolled during the calendar year	Number of degree/certificate seeking students who completed a program at your institution during the calendar year	Number o degree/certifi seeking stude who did nc complete calendar year were still enro at your institution (i last enrollmo record at the of the caleno year is not withdraw rec
Gender (IPEDS categories) WOMEN	Number	Number	Number
	1,027	229	687
Gender (IPEDS categories)	Number	Number	Number
MEN	777	120	552
Age (IPEDS categories) AGES 25 AND			

Age (IPEDS categories) AGES 24 AND YOUNGERNumber 1,405Number 170Number 1,058Age (IPEDS categories) AGE NOT AVAILABLE IN ADMINISTRATIVE RECORDS (E.G., IPEDS, FAFSA, ETC.)Number 0Number 0Number 0		399	179	181
AGE NOT AVAILABLE IN ADMINISTRATIVE RECORDS (E.G., IPEDS, FAFSA,	AGES 24 AND	rtannoer		
	AGE NOT AVAILABLE IN ADMINISTRATI RECORDS (E.G., IPEDS, FAFSA,	VE 0		
	ΓE Positions			

Website Policies | API Documentation | Glossary | About the Data | Grantee Help | Data Download ED.gov